



Citation: Faisal MR, Mishu MP, Jahangir F, Younes S, Dogar O, Siddiqi K, et al. (2022) The effectiveness of behaviour change interventions delivered by non-dental health workers in promoting children's oral health: A systematic review and meta-analysis. PLoS ONE 17(1): e0262118. https://doi.org/10.1371/journal.pone.0262118

Editor: Santosh Kumar Tadakamadla, Griffith University, AUSTRALIA

Received: June 6, 2021

Accepted: December 17, 2021

Published: January 11, 2022

Copyright: © 2022 Faisal et al. This is an open access article distributed under the terms of the Creative Commons Attribution License, which permits unrestricted use, distribution, and reproduction in any medium, provided the original author and source are credited.

Data Availability Statement: All relevant data are within the manuscript and its <u>Supporting</u> information files.

Funding: The authors received no specific funding for this work.

Competing interests: The authors have declared that no competing interests exist.

RESEARCH ARTICLE

The effectiveness of behaviour change interventions delivered by non-dental health workers in promoting children's oral health: A systematic review and meta-analysis

Mehreen Riaz Faisal ^{1*}, Masuma Pervin Mishu¹, Faisal Jahangir², Sabahat Younes³, Omara Dogar ^{1,4}, Kamran Siddiqi¹, David J. Torgerson¹

- 1 Department of Health Sciences, University of York, York, United Kingdom, 2 Department of Oral Medicine, Margalla Institute of Health Sciences, Rawalpindi, Pakistan, 3 Department of Community Health & Wellbeing, University of Central Lancashire, Preston, United Kingdom, 4 Usher Institute, The University of Edinburgh, Edinburgh, United Kingdom
- * mehreen.faisal@york.ac.uk

Abstract

Objectives

Dental caries is the most common preventable childhood condition. Non-dental professionals and health workers are often well placed to support parents in adopting positive oral health behaviours for their children. The aim of this study was to determine the effectiveness of behaviour change interventions and their individual component behaviour change techniques (BCTs), that were delivered by non-dental professionals and health workers.

Methods

A systematic search of Ovid MEDLINE, PubMed, CINAHL, Cochrane Library, Web of Science, TRoPHI and PROQUEST from inception until March 2021 was conducted. Randomised controlled trials and quasi-experimental studies for improving oral health outcomes in children were included. Quality assessment was carried out using Cochrane Risk of Bias tool and ROBINS-I tool. Publication bias was assessed using funnel plots and Egger's regression intercept. Effect sizes were estimated as standardised mean difference (SMD) and odds ratio/risk ratio for proportions. Meta-analyses were performed for studies reporting mean decayed, missing, filled surfaces (dmfs) and mean decayed, missing, filled, teeth (dmft) indices. Behaviour change technique coding was performed using behaviour change technique taxonomy v1 (BCTTv1).

Results

Out of the 9,101 records retrieved, 36 studies were included with 28 showing a significant effect either in clinical and/or behavioural/knowledge outcomes. Most studies (n = 21) were of poor methodological quality. The pooled SMD for caries experience showed statistically significant result for caries prevention at surface level -0.15 (95% CI -0.25, -0.04) and at the tooth level -0.24 (95% CI -0.42, -0.07). In 28 effective interventions, 27 individual BCTs were

identified and the most frequently used were: "Instructions on how to perform the behaviour" and "Information about health consequences".

Conclusion

There is low quality of evidence suggesting non-dental professionals and health workers may help improve oral health outcomes for children. To confirm these findings, further high-quality studies incorporating a variety of BCTs in their interventions for adoption of good oral health behaviours are needed.

Introduction

Untreated caries of the primary dentition affects 7.8% of the global population with 573 million children affected [1]. Increased severity of the disease is found in those from disadvantaged backgrounds [2] and living in low income countries [3]. Dental caries can have both short and long-term negative impacts on the child in terms of pain and discomfort, difficulty eating and sleeping, which could significantly affect their physical development [4–6] and oral health related quality of Life (OHRQoL) [7, 8]. Furthermore, emergency dental treatment under general anaesthesia can be a source of unnecessary psychological distress and financial burden with consequences extending beyond the family [9, 10]. Dental treatments in UK have been reported to cost NHS £3.4 billion per year [11].

Dental caries is largely preventable and significantly moderated by behaviour [12]. The key behaviours related to dental caries prevention are regular toothbrushing with fluoride toothpaste and limiting sugar consumption [13–16]. The effectiveness of preventive strategies is largely based on a person adopting the healthy behaviour [17]. Children are dependent on their parents or carers for their early childhood developmental needs and so interventions targeting parents for adoption of positive oral heath behaviours for their children can be beneficial in prevention of dental caries [18, 19].

Dental caries initiates early in the life course and with a focus on early prevention, in the recent years, there has been growing emphasis on integrating oral health promotion into primary care and also on task shifting from professional to non-professional workforce [20, 21]. Primary care professionals and health workers such as nurses, midwives and community health workers are often well positioned to deliver oral health advice as they are routinely in contact with expectant mothers and carers of young children [22]. When provided with adequate training and resources, along with the sense of trust and rapport that they share with their community, have proved successful in achieving improved health outcomes for their communities [23].

Many studies have examined the results for integrating oral health promotion of children in existing primary care or health care delivery systems, however, in order to understand how interventions work to produce behaviour change, it is important to identify effective interventions and their components. The behaviour change techniques (BCTs) are identified as those active components of interventions that are designed to change behaviour [24]. This could help in developing new and more effective interventions [25, 26].

Previous reviews have either focussed on type of intervention delivery personnel [22], or interventions targeting mothers of very young children [27]. To date, there has been no attempt at quantifying results to evaluate effectiveness of interventions delivered through non-dental professionals and health workers, and identification of intervention components of effective interventions. Therefore, to address this gap in literature, this review aims to:

- 1. Determine the effectiveness of behaviour change interventions delivered through non-dental professionals and health workers for young children's oral health promotion
- 2. Identify BCTs by coding descriptions of effective interventions using the behaviour change technique taxonomy version 1 (BCTTv1).

Methods

This review was designed and conducted in accordance with PRISMA guidance (S1 Checklist). The review is registered on PROSPERO (CRD42019139401).

Eligibility criteria

We included studies, both randomised controlled trials (RCTs) and quasi-experimental studies including pre and post study designs. The following eligibility criteria was used:

- Population: Pregnant women, parents/caregivers of children aged 0-7 years.
- Intervention: Oral health interventions including preventive and behaviour change interventions with either educational component, and/or for improving skills and/or eliciting behaviour change, that were delivered by non-dental nurses or midwives or community health workers or health volunteers or peer support groups.
- Comparison: Any comparator group was considered eligible.
- Outcomes: Any outcome measure that reported clinical oral health status of children indicated by caries index and/or plaque or gingival/periodontal index; and/or change in oral health behaviours such as tooth brushing, dietary habits, use of dental services. Outcomes such as change in oral health related knowledge of parent(s)/caregiver(s) of children, and OHRQoL of parent(s) and/or children were also considered as additional outcomes.

Studies were excluded if they:

- Consisted of interventions focusing on primary outcome of the parent(s)/primary caregiver rather than that of their children.
- Were delivered and/or supervised by teachers at schools.
- Evaluated only the effect of preventive or restorative treatment (e.g. Atraumatic Restorative Technique (ART), fluoride varnish application etc.).
- Were published in languages other than English.

Data sources and searches

The following databases were searched until March 2021: Both Medline via OvidSP and PubMed (1946- March 2021) to ensure a more comprehensive search [28], Cochrane Library including CENTRAL, CINAHL, Web of Science and TRoPHI, from inception to March 2021. Theses as a source of grey literature were searched via ProQuest. Hand searching of reference lists of previous systematic reviews on similar population was also conducted. Searches were restricted to English language studies only.

The search strategy was developed as combination of key terms and subject headings derived from: *children*, *parents*, *oral health promotion*, *oral health education*, *dental caries*, *toothbrushing*, *primary care*, *nurses*, *community health workers* (S1 File).

Study selection

Titles and abstracts were reviewed independently by two reviewers (MRF and FJ), against the inclusion and exclusion criteria.

Data extraction

For each study, data was extracted for: the study title, design, setting, eligibility criteria of participants, sample size, and baseline characteristics of participants and intervention details based on the template for intervention description and replication (TIDieR) checklist [29]. Two reviewers (MRF and MPM) independently reviewed the full text of articles for data extraction purpose with regular meetings to resolve any disagreements.

Quality assessment

The quality of included studies was assessed by two reviewers independently (MRF and MPM) using the Cochrane risk of bias (RoB) Assessment tool for RCTs in six domains: selection bias, performance bias, detection bias, attrition bias, reporting bias and other bias [30]. The risk of bias in non-randomised studies-of intervention (ROBINS-I) tool was used for quasi-experiments' assessment on four domains: confounding bias, selection bias, information bias and reporting bias [31].

Data synthesis

Outcomes and effectiveness assessment. Both clinical and behavioural outcome measures were included. A summary statistic, the effect size, was calculated and a narrative synthesis presented. For studies reporting continuous data as outcome measurement, the effect size was presented as Cohen's d [32]. For studies presenting proportions, odds ratio (OR)/ relative risk (RR) were calculated. For proportions presented in single arm pre-post study designs, relative risk reduction (RRR) was calculated as a measure of the effect size [33].

Meta-analysis. Studies included in the review that reported clinical outcomes as measure of caries experience in the form of decayed, filled, missing surfaces (dmfs) and/or decayed, filled, missing teeth (dmft) indices along with variance estimates, were included in the meta-analysis performed.

As there was expectation of considerable heterogeneity due to varying sample sizes and the diversity of outcomes and measures, techniques were used to both examine and limit the impact of heterogeneity: such as test to quantify the heterogeneity, use of random-effects model, sub-group analysis and presentation of prediction intervals (PI).

The I² statistic was used for heterogeneity assessment and a random effects model was used. Sub-group analysis based on intervention type- oral health education only (provided through either verbal, written or audio-visual aids) versus comprehensive intervention (including in addition to oral health education, increased level of support such as either motivational interviewing, provision of toothbrushes/toothpastes, community engagement, and fluoride varnish and sealant application) was performed [34]. Estimated 95% prediction intervals were presented to provide a range in which the point estimate of 95% of future studies will fall, in order to allow for informative inferences to be made from the meta-analyses [35–37]. The outcome was standardised mean difference (SMD) to account for difference in unit of measure for e.g. use of decayed, extracted, filled surfaces (defs) index and not dmfs. Publication bias was assessed using funnel plots and Egger's regression test [38]. Asymmetric funnel plot or significant Egger's test were considered an indication for publication bias. All analysis was performed using Stata v17 (StataCorp 2021) using metan package [39, 40].

Due to great variation in how behavioural outcomes were measured and reported, it was not possible to pool them together in a meta-analysis, hence, a narrative synthesis was presented for them.

Behaviour change technique coding. Based on the statistically significant effect size, intervention descriptions of effective interventions were coded for BCTs using the BCTTv1 [41]. Where intervention descriptions were not detailed enough to facilitate the coding process, additional materials such as published and unpublished intervention protocol/copies were sought by contacting the authors. Coding was performed by two reviewers [MRF and SY] independently with discussions to resolve disagreement. Both the reviewers undertook training prior to BCT coding (www.bct-taxonomy.com).

Whilst coding the intervention descriptions, where necessary (any further information could not be obtained after two attempts), following coding assumptions were undertaken [42]. When no further details of intervention contents were provided other than 'health education' or 'counselling', following BCTs were coded: 3.1 "social support (unspecified)" and 5.1 "information about health consequences". For printed materials (leaflets, pamphlets etc) mentioning provision of 'information' or 'education' without any further details, they were coded, at the minimum for 5.1 "information about health consequences" and 4.1 "instructions on how to perform the behaviour".

Results

The search retrieved 9,101 records initially (Fig 1). After removal of duplicates, 8,360 title and abstracts were screened against the eligibility criteria. Fifty-three studies met the inclusion criteria and their full texts were then assessed for inclusion resulting in 36 individual studies that were included in this review (S1 Table).

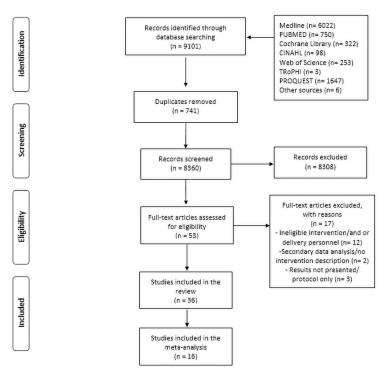


Fig 1. PRISMA flowchart of study selection process.

https://doi.org/10.1371/journal.pone.0262118.g001

Study characteristics

Out of the included studies, 17 were RCTs (47.2%) and 19 were quasi-experimental designs (52.8%) including seven pre-post studies and 12 studies with a comparison or control group. Studies were conducted in Australia [43–46], Belgium [47], Brazil [48, 49], Cambodia [50], Canada [51, 52], Hong Kong [53], India [54, 55], Iran [56], Ireland [57, 58], Israel [59], Peru [60], Thailand [61, 62], UK [63–66], and USA [67–78]. The mean age of children reported in the included studies ranged from newborns (1–5 days old) to 5.2 years.

Intervention characteristics

Seven out of 36 studies reported basing their intervention on a theoretical model [43, 47, 56, 61, 62, 69, 72]. In all the reviewed studies, oral health education was a basic component used in combination with other assessments such as caries risk assessment or oral health assessment/ screening/ oral examination (n = 6), and other preventive techniques such as fluoride varnish application (n = 6). Many studies reported provision of toothbrushes and toothpastes as part of the intervention (n = 21). Intervention materials pertaining to oral health education consisted of verbal or written material, videos or a combination of these.

The non-dental intervention delivery personnel included combination of physicians (n = 3), nurses (n = 11), midwives (n = 1) dietician (n = 1), health centre staff (n = 3), administration staff (n = 1), vaccination staff (n = 1), health visitors (n = 6), community health workers (n = 7), peers (n = 1) and community members (n = 2).

There was considerable variation in timing, frequency and duration of intervention delivery with most of the studies synchronising with routine visits at the health centre or during child's vaccination visits (n = 17).

Three studies reported on process evaluation including assessment of intervention fidelity [44, 47, 62], while others reported using quantitative and/or qualitative methods for assessing intervention fidelity.

Quality assessment

The Risk of Bias assessment for RCTs rated ten as low risk [48, 49, 52, 53, 56, 61, 66, 67, 71, 77], four had unclear risk of bias [43, 64, 65, 69] and two had high risk of bias [70, 74].

In quasi-experimental studies, one study was at low risk of bias [57], seven had moderate risk [45, 50, 51, 63, 73, 72, 75] and rest were classified as having serious risk of bias [44, 46, 47, 54, 55, 58, 59, 62, 68, 76, 78]. The serious risk of bias mostly pertained to measurement bias based on failure to 'blind' the outcome assessors and results based on self-reporting of oral health behaviours.

Intervention effectiveness

Based on the information provided in the published articles effect size estimation was possible for 33 studies (S1 Table).

Clinical outcomes. Clinical outcomes were presented using various indices such as dmft or dmfs/defs (n = 20), CAST index (n = 1), or as decay classified as early childhood caries (ECC) (n = 5). Debris index, plaque index, gingival and bleeding indices were also used (n = 4). Out of 21 studies reporting clinical outcomes, 10 studies (47.6%) were found to have significant effect size.

Behavioural outcomes. Preventive behaviours such as oral hygiene and dietary behaviours including assessment of sugar consumption, and dental service utilisation were evaluated as part of behavioural outcomes for the purpose of this review. Twenty-four studies (66.7%)

reported behavioural outcomes either along with clinical outcomes or as solo outcome measurement. There was great variation in how dietary practices were measured with studies reporting improvement in all or at least some of them [46–48, 51, 53, 58, 59, 62, 64, 65, 72].

Oral health related knowledge and perceptions outcomes were reported in 10 studies and one study reported OHRQoL outcomes.

Effect size calculations were found to be significant for both the two studies that reported behavioural outcomes as mean oral health behaviour scores [69, 76]. For 13 studies that analysed oral hygiene behaviours, nine studies (69.2%) had a significant effect size [46, 53, 55, 58, 59, 61, 62, 65, 72]. A significant effect size was also seen for nine (60%) out of 15 studies that reported dietary behaviours [46–48, 51, 53, 58, 62, 64, 72]. Furthermore, effect size calculations were also found to be significant for seven out of 10 studies (70%) reporting changes in oral health knowledge [44, 46, 54, 62, 71, 76, 72] and four studies out of seven (57.1%) that aimed to improve dental registration or status of being under the care of a dentist [43, 54, 60, 72].

Only one study measured OHRQoL and reported improvement in it [50].

Meta-analysis. Meta-analyses (Figs 2 and 3) included 12 studies that reported mean dmfs scores, and six studies with mean dmft scores (including two studies that reported both). Use of SMD for meta-analysis resulted in pooled estimate for dmfs -0.15 (95% CI -0.25, -0.04) and for dmft -0.34 (95% CI -0.54, -0.13) both of which were statistically significant.

This suggests there is evidence of effectiveness of interventions in preventing caries when measured at the surface level and the tooth level. However, there was considerable heterogeneity encountered for both the meta-analyses ($\rm I^2$ 64.8% and 84.2%respectively), and the 95% prediction interval was not statistically significant for both dmfs (-0.49, 0.19) and dmft (-1.03, 0.35). This can be interpreted to mean that based on the available data, in future studies the SMD could be as low as -0.49 for dmfs and -1.03 for dmft and as high as 0.19 and 0.35 respectively.

The sub-group analysis based on intervention type showed that interventions utilising a more comprehensive approach to promote children's oral health produced statistically significant reduction in caries experience at both the surface level (SMD -0.14 (95% CI -0.26, -0.02) and at the tooth level (SMD -0.47 (-0.84, -0.10). However, the number of studies in the subgroups was small and there was high level of heterogeneity observed.




Fig 2. Forest plot for studies reporting caries experience as dmfs.

https://doi.org/10.1371/journal.pone.0262118.g002

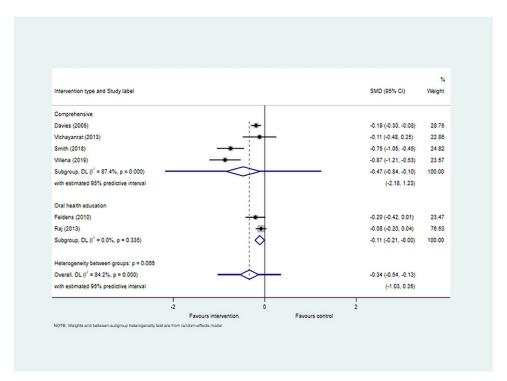


Fig 3. Forest plot for studies reporting caries experience as dmft.

https://doi.org/10.1371/journal.pone.0262118.g003

The funnel plot for dmfs showed asymmetry among the studies and also had a significant Egger's test coefficient (z = -2.64, p = 0.008) indicating presence of publication bias. There was no indication of publication bias for dmft reported outcome based on funnel plot symmetry and Egger's test (z = -1.53, p = 0.125) (Fig 4A and 4B).

Behaviour change techniques. Twenty-seven distinct BCTs were identified by coding descriptions of effective interventions as indicated by the effect size estimate (Kappa 0.761). All interventions used a combination of BCTs and two most frequently used were– 4.1 "Instructions on how to perform the behaviour" and 5.1 "Information about health consequences". The most number of BCTs utilised in an intervention was 13 and least was two (Table 1).

Discussion

This is the first review, we are aware of, to synthesise evidence and identify behaviour change techniques used in interventions for oral health promotion of children through non-dental

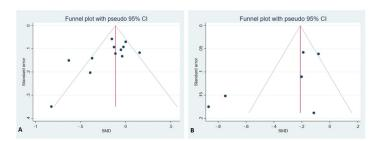


Fig 4. Funnel plots for assessment of publication bias for studies reporting (A) dmfs (B) dmft.

https://doi.org/10.1371/journal.pone.0262118.g004

Table 1. Frequency of BCTs in effective interventions (n = 28).

Behaviour Change Techniques (n = 28)	Frequency in effective interventions	BCT Group based on BCTTv1
1.1. Goal setting (behaviour)	4	
1.2. Problem solving	7	
1.4 Action planning	3	1. Goals and Planning
1.5 Review behaviour goals	2	
1.9 Commitment	1	
2.2 Feedback on behaviour	2	
2.3 Self-monitoring of behaviour	1	2. Feedback and Monitoring
3.1 Social support (unspecified)	13	
3.2 Social support (practical)	8	3. Social support
4.1 Inst on how to perform the behaviour	23	4. Shaping knowledge
5.1 Info about health consequences	23	
5.2 Salience of consequences	1	5. Natural consequences
5.3 Info about social & environmental consequences	4	
6.1 Demonstration of behaviour	11	6. Comparison of behaviour
6.3 Info about other's approval	1	
7.1 Prompts & cues	8	7. Associations
7.8 Associative learning	1	
8.1 Behavioural practice	4	8. Repetition and substitution
8.2 Behaviour substitution	3	
8.3 Habit formation	1	
9.1 Credible source	2	9. Comparison of outcomes
9.2 Pros & Cons	1	
10.3 Non-specific reward	2	10. Reward and threat
10.4 Social reward	1	
12.1 Restructuring physical environment	2	12. Antecedents
12.5 Adding objects to the environment	14	
13.1 Identification of self as role model	2	13. Identity

https://doi.org/10.1371/journal.pone.0262118.t001

professionals and health workers. Thirty-six studies were included in the review with the aim of determining which interventions were effective in improving oral health outcomes of children and identifying the BCTs employed by effective interventions.

Although the review identified 28 studies to have produced a significant effect in either clinical and/or behavioural outcomes assessed, only eight were at low risk and seven at moderate risk of bias indicating scarcity of evidence from high quality, low bias studies [22, 27, 79].

As the intervention content differed greatly between studies it was not possible to clearly distinguish the most effective type of intervention. However, it can be positively stated that interventions usually employing a variety of methods such as disseminating oral health education with either provision of dental products, community engagement, dental visits or fluoride varnish application were more effective in producing behaviour change [22, 27, 34].

The observed pooled effect size estimate for prevention of caries at the surface level and the tooth level was small but statistically significant. However, a judgement about its clinical significance would need consideration about other contextual factors including but not limited to existing level of caries in the population and estimation of cost versus the benefits [80].

The medical research council's (MRC) guidance on developing complex interventions posits health interventions are more likely to be effective if they are based on a theory or a

theoretical framework [81]. However, there was poor reporting of theoretical basis of interventions and there is need for more studies to test effectiveness of interventions grounded in theory.

In a systematic review by Cooper et al (2013) which examined effectiveness of primary school-based behavioural interventions for preventing caries in children, similar results with regards to interventions utilising a variety of BCTs were reported [82]. In the current review, a range of three to 13 BCTs per effective intervention was noted. This is an indication of how technically variable the interventions are and only few techniques maybe required in achieving the desired behaviour change for improved oral health outcomes of children. Although this can be a particular advantage in low resource settings [42], it is at the same time, important to consider how they relate to the context for which they are intended. This will ensure the barriers to good oral health behaviours can be addressed adequately.

Traditionally, the focus of oral health promotion has been on transfer of knowledge to change behaviour [83]. In a systematic review assessing health promotion interventions for improvement in oral health of adolescents, the authors reported that more comprehensive interventions that enacted not only at the personal level but also involved wider elements at the family and community level, were more effective in improving oral health outcomes as compared to provision of oral health education alone. These results also support the now widely acknowledged views on shifting the focus from just targeting the individual to a more holistic approach considering the wider familial and societal influences [84]. Thus, interventions targeting a range of barriers can not only support the adoption of good oral health behaviours but also the possibility of their being sustained for a longer time period [83].

Furthermore, although studies reported providing adequate training to the intervention deliverers, it is quite possible that delivery might have been adjusted according to participants' needs and concerns. For this reason, assessment of intervention fidelity or how well the intervention was delivered as planned, should be an essential part of intervention studies. Testing for intervention fidelity allows for assessment of its mediating role between context and intervention effectiveness and the resultant impact on study outcomes [85]. Failure to evaluate intervention fidelity, also known as Type III error [86] may result in spurious conclusions about intervention effectiveness.

Strengths

This review systematically appraised and synthesised evidence of oral health promotion interventions delivered through non-dental professionals and health workers and extracted BCTs which were part of effective interventions.

Use of BCTTv1 taxonomy and coding guidelines ensured systematic and consistent coding of intervention descriptions.

Limitations

Inclusion of only English language publications may have caused relevant studies to be missed during the search process. Furthermore, lack of completeness of intervention descriptions or clarity of reporting along with necessary coding assumptions undertaken, may possibly have caused under or over presentation of some of the BCTs. Also, most of the studies included in the review were at a high risk of bias, and this needs to be considered when interpreting the results.

There was considerable variation between studies, types of interventions and outcomes assessed, leading to high level of heterogeneity encountered in the meta-analyses. Although measures such as use of a random effects model and sub-group analysis were undertaken to

explore and address the heterogeneity, it is suggested to exercise caution while interpreting results of the meta-analyses and publication bias.

Conclusions

Oral health promotion and behaviour change techniques facilitated by primary care workers may help address the global burden of dental caries. The results of this review provide some evidence to support the use of non-dental health professionals and health workers in reducing caries incidence through a variety of BCTs. However, the quality of the existing studies to date is low with a high risk of bias. Future research and robust clinical trials using standardised taxonomy may improve the generalisability of these findings.

Supporting information

S1 Checklist. PRISMA checklist.

(DOC)

S1 File. Search strategy.

(DOCX)

S1 Table. Summary table.

(DOCX)

Author Contributions

Conceptualization: Mehreen Riaz Faisal, Omara Dogar, Kamran Siddiqi, David J. Torgerson.

Data curation: Mehreen Riaz Faisal. **Formal analysis:** Mehreen Riaz Faisal.

Investigation: Masuma Pervin Mishu, Faisal Jahangir, Sabahat Younes.

Methodology: Mehreen Riaz Faisal, Omara Dogar, Kamran Siddiqi, David J. Torgerson.

Writing - original draft: Mehreen Riaz Faisal.

Writing – review & editing: Masuma Pervin Mishu, Omara Dogar, Kamran Siddiqi, David J. Torgerson.

References

- Kassebaum NJ, Smith AGC, Bernabé E, Fleming TD, Reynolds AE, Vos T, et al. Global, Regional, and National Prevalence, Incidence, and Disability-Adjusted Life Years for Oral Conditions for 195 Countries, 1990–2015: A Systematic Analysis for the Global Burden of Diseases, Injuries, and Risk Factors. J Dent Res. 2017; 96(4):380–7. https://doi.org/10.1177/0022034517693566 PMID: 28792274
- Bagramian RA, Garcia-Godoy F, Volpe AR. The global increase in dental caries. A pending public health crisis. Am J Dent. 2009; 22(1):3–8. PMID: 19281105
- Colak H, Dülgergil CT, Dalli M, Hamidi MM. Early childhood caries update: A review of causes, diagnoses, and treatments. J Nat Sci Biol Med. 2013; 4(1):29–38. https://doi.org/10.4103/0976-9668.107257
 PMID: 23633832
- Acs G, Shulman R, Ng MW, Chussid S. The effect of dental rehabilitation on the body weight of children with early childhood caries. Pediatr Dent. 1999; 21(2):109–13. PMID: 10197335
- Alkarimi HA, Watt RG, Pikhart H, Sheiham A, Tsakos G. Dental Caries and Growth in School-Age Children. Pediatrics. 2014; 133(3):e616–e23. https://doi.org/10.1542/peds.2013-0846 PMID: 24534405
- Mishu MP, Tsakos G, Heilmann A, Watt RG. Dental caries and anthropometric measures in a sample of 5- to 9-year-old children in Dhaka, Bangladesh. Community Dentistry and Oral Epidemiology. 2018; 46 (5):449–56. https://doi.org/10.1111/cdoe.12412 PMID: 30080262

- Abanto J, Carvalho TS, Mendes FM, Wanderley MT, Bönecker M, Raggio DP. Impact of oral diseases and disorders on oral health-related quality of life of preschool children. Community Dent Oral Epidemiol. 2011; 39(2):105–14. https://doi.org/10.1111/j.1600-0528.2010.00580.x PMID: 21029148
- Gomes MC, Pinto-Sarmento TCdA, Costa EMMdB, Martins CC, Granville-Garcia AF, Paiva SM. Impact
 of oral health conditions on the quality of life of preschool children and their families: a cross-sectional
 study. Health and quality of life outcomes. 2014; 12(1):55. https://doi.org/10.1186/1477-7525-12-55
 PMID: 24745700
- Sheiham A. Dental caries affects body weight, growth and quality of life in pre-school children. Br Dent J. 2006; 201(10):625–6. https://doi.org/10.1038/sj.bdj.4814259 PMID: 17128231
- Marcenes W, Muirhead VE, Murray S, Redshaw P, Bennett U, Wright D. Ethnic disparities in the oral health of three- to four-year-old children in East London. British Dental Journal. 2013; 215(2):E4. https:// doi.org/10.1038/sj.bdj.2013.687 PMID: 23887556
- Public Health England. Child oral health: applying All Our Health [Internet]. https://www.gov.uk/ government/publications/child-oral-health-applying-all-our-health/child-oral-health-applying-all-our-health
- Asimakopoulou K, Newton JT. The contributions of behaviour change science towards dental public health practice: a new paradigm. Community Dent Oral Epidemiol. 2015; 43(1):2–8. https://doi.org/10.1111/cdoe.12131 PMID: 25327392
- Pine CM, Adair PM, Nicoll AD, Burnside G, Petersen PE, Beighton D, et al. International comparisons
 of health inequalities in childhood dental caries. Community dental health. 2004; 21(1 Suppl):121–30.
 PMID: 15072481
- Sälzer S, Alkilzy M, Slot DE, Dörfer CE, Schmoeckel J, Splieth CH, et al. Socio-behavioural aspects in the prevention and control of dental caries and periodontal diseases at an individual and population level. Journal of Clinical Periodontology. 2017; 44(S18):S106–S15. https://doi.org/10.1111/jcpe.12673 PMID: 28266115
- Adair PM, Burnside G, Pine CM. Analysis of health behaviour change interventions for preventing dental caries delivered in primary schools. Caries Res. 2013; 47 Suppl 1:2–12. https://doi.org/10.1159/000351829 PMID: 24107603
- Marinho VC, Higgins JP, Sheiham A, Logan S. Fluoride toothpastes for preventing dental caries in children and adolescents. Cochrane Database Syst Rev. 2003(1):Cd002278. https://doi.org/10.1002/14651858.CD002278 PMID: 12535435
- Albino J, Tiwari T. Preventing Childhood Caries: A Review of Recent Behavioral Research. J Dent Res. 2016; 95(1):35–42. https://doi.org/10.1177/0022034515609034 PMID: 26438210
- 18. Adair PM, Pine CM, Burnside G, Nicoll AD, Gillett A, Anwar S, et al. Familial and cultural perceptions and beliefs of oral hygiene and dietary practices among ethnically and socio-economicall diverse groups. Community Dent Health. 2004; 21(1 Suppl):102–11. PMID: 15072479
- Hooley M, Skouteris H, Boganin C, Satur J, Kilpatrick N. Parental influence and the development of dental caries in children aged 0–6 years: a systematic review of the literature. J Dent. 2012; 40(11):873–85. https://doi.org/10.1016/j.jdent.2012.07.013 PMID: 22842202
- 20. Petersen P, Kwan S. The 7(th) WHO Global Conference on Health Promotion—towards integration of oral health (Nairobi, Kenya 2009). Community dental health. 2010; 27.
- 21. Ending childhood dental caries: WHO implementation manual. World Health Organization, Oral Health Programme PoND, Headquarters W: 2020.
- Abou El Fadl R, Blair M, Hassounah S. Integrating Maternal and Children's Oral Health Promotion into Nursing and Midwifery Practice- A Systematic Review. PLoS One. 2016; 11(11):e0166760. https://doi.org/10.1371/journal.pone.0166760 PMID: 27880790
- O'Donovan J, O'Donovan C, Kuhn I, Sachs SE, Winters N. Ongoing training of community health workers in low-income andmiddle-income countries: a systematic scoping review of the literature. BMJ Open. 2018; 8(4):e021467. https://doi.org/10.1136/bmjopen-2017-021467 PMID: 29705769
- Michie S., Johnston M. (2013) Behavior Change Techniques. In: Gellman M.D., Turner J.R. (eds) Encyclopedia of Behavioral Medicine. Springer, New York, NY. https://doi.org/https://doi.org/10.1007/978-1-4419-1005-9 1661
- 25. Michie S, Wood CE, Johnston M, Abraham C, Francis JJ, Hardeman W. Behaviour change techniques: the development and evaluation of a taxonomic method for reporting and describing behaviour change interventions (a suite of five studies involving consensus methods, randomised controlled trials and analysis of qualitative data). Health Technol Assess. 2015; 19(99):1–188. <a href="https://doi.org/10.3310/https
- Brown TJ, Hardeman W, Bauld L, Holland R, Maskrey V, Naughton F, et al. A systematic review of behaviour change techniques within interventions to prevent return to smoking postpartum. Addictive Behaviors. 2019; 92:236–43. https://doi.org/10.1016/j.addbeh.2018.12.031 PMID: 30731328

- George A, Sousa MS, Kong AC, Blinkhorn A, Patterson Norrie T, Foster J, et al. Effectiveness of preventive dental programs offered to mothers by non-dental professionals to control early childhood dental caries: a review. BMC Oral Health. 2019; 19(1):172. https://doi.org/10.1186/s12903-019-0862-x PMID: 31375106
- Duffy S, de Kock S, Misso K, Noake C, Ross J, Stirk L. Supplementary searches of PubMed to improve currency of MEDLINE and MEDLINE In-Process searches via Ovid. J Med Libr Assoc. 2016 Oct; 104 (4):309–12. https://doi.org/10.3163/1536-5050.104.4.011 PMID: 27822154
- 29. Hoffmann TC, Glasziou PP, Boutron I, Milne R, Perera R, Moher D, et al. Better reporting of interventions: template for intervention description and replication (TIDieR) checklist and guide. 2014; 348:g1687.
- Sterne JA, Hernán MA, Reeves BC, Savović J, Berkman ND, Viswanathan M, et al. ROBINS-I: a tool for assessing risk of bias in non-randomised studies of interventions. BMJ. 2016; 355:i4919. https://doi. org/10.1136/bmj.i4919 PMID: 27733354
- Cohen J. Statistical Power Analysis for the Behavioral Sciences. 2nd Edition ed. New York: Routledge; 1988. p. 567.
- Mirzazadeh A, Malekinejad M, Kahn JG. Relative risk reduction is useful metric to standardize effect size for public heath interventions for translational research. J Clin Epidemiol. 2015; 68(3):317–23. https://doi.org/10.1016/j.jclinepi.2014.11.013 PMID: 25726522
- 34. Tsai C, Raphael S, Agnew C, McDonald G, Irving M. Health promotion interventions to improve oral health of adolescents: A systematic review and meta-analysis. Community Dent Oral Epidemiol. 2020 Dec; 48(6):549–60. https://doi.org/10.1111/cdoe.12567 PMID: 32767825
- IntHout J, Ioannidis JPA, Rovers MM, Goeman JJ. Plea for routinely presenting prediction intervals in meta-analysis. BMJ Open. 2016; 6(7):e010247. https://doi.org/10.1136/bmjopen-2015-010247 PMID: 27406637
- de Sousa FSO, Dos Santos APP, Nadanovsky P, Hujoel P, Cunha-Cruz J, de Oliveira BH. Fluoride Varnish and Dental Caries in Preschoolers: A Systematic Review and Meta-Analysis. Caries Res. 2019; 53 (5):502–13. https://doi.org/10.1159/000499639 PMID: 31220835
- Borenstein M, Hedges LV, Higgins JP, Rothstein HR. A basic introduction to fixed-effect and random-effects models for meta-analysis. Res Synth Methods. 2010; 1(2):97–111. https://doi.org/10.1002/jrsm.12 PMID: 26061376
- **38.** Egger M, Davey Smith G, Schneider M, Minder C. Bias in meta-analysis detected by a simple, graphical test. BMJ. 1997; 315(7109):629–34. https://doi.org/10.1136/bmj.315.7109.629 PMID: 9310563
- 39. StataCorp. 2021. Stata Statistical Software: Release 17. College Station, TX: StataCorp LLC.
- Harris RJ, Deeks JJ, Altman DG, Bradburn MJ, Harbord RM, Sterne JAC. Metan: Fixed- and Random-Effects Meta-Analysis. Stata J. 2008 Apr 1; 8(1):3–28.
- Michie S, Richardson M, Johnston M, Abraham C, Francis J, Hardeman W, et al. The behavior change technique taxonomy (v1) of 93 hierarchically clustered techniques: building an international consensus for the reporting of behavior change interventions. Ann Behav Med. 2013; 46(1):81–95. https://doi.org/10.1007/s12160-013-9486-6 PMID: 23512568
- **42.** De Vasconcelos S, Toskin I, Cooper B, Chollier M, Stephenson R, Blondeel K, et al. Behaviour change techniques in brief interventions to prevent HIV, STI and unintended pregnancies: A systematic review. PLoS One. 2018; 13(9):e0204088. https://doi.org/10.1371/journal.pone.0204088 PMID: 30260991
- 43. Neumann AS, Lee KJ, Gussy MG, Waters EB, Carlin JB, Riggs E, et al. Impact of an oral health intervention on pre-school children < 3 years of age in a rural setting in Australia. J Paediatr Child Health. 2011; 47(6):367–72. https://doi.org/10.1111/j.1440-1754.2010.01988.x PMID: 21309883</p>
- 44. Gibbs L, Waters E, Christian B, Gold L, Young D, de Silva A, et al. Teeth Tales: a community-based child oral health promotion trial with migrant families in Australia. BMJ Open. 2015; 5(6):e007321. https://doi.org/10.1136/bmjopen-2014-007321 PMID: 26068509
- Smith L, Blinkhorn F, Moir R, Blinkhorn A. Results of a two year dental health education program to reduce dental caries in young Aboriginal children in New South Wales, Australia. Community dental health. 2018; 35(4):211–6. https://doi.org/10.1922/CDH_4293Smith06 PMID: 30113789
- 46. Heilbrunn-Lang AY, Carpenter LM, de Silva AM, Meyenn LK, Lang G, Ridge A, et al. Family-centred oral health promotion through Victorian child-health services: a pilot. Health Promot Int. 2020; 35 (2):279–89. https://doi.org/10.1093/heapro/daz025 PMID: 31006023
- 47. Van den Branden S, Van den Broucke S, Leroy R, Declerck D, Bogaerts K, Hoppenbrouwers K. Effect evaluation of an oral health promotion intervention in preschool children. European Journal of Public Health. 2013; 24(6):893–8. https://doi.org/10.1093/eurpub/ckt204 PMID: 24367066

- Feldens CA, Giugliani ER, Duncan BB, Drachler Mde L, Vitolo MR. Long-term effectiveness of a nutritional program in reducing early childhood caries: a randomized trial. Community Dentistry & Oral Epidemiology. 2010; 38(4):324–32. https://doi.org/10.1111/j.1600-0528.2010.00540.x PMID: 20406273
- Chaffee BW, Feldens CA, Vitolo MR. Cluster-randomized trial of infant nutrition training for caries prevention. Journal of Dental Research. 2013; 92(7 Suppl):29S–36S. https://doi.org/10.1177/0022034513484331 PMID: 23690364
- 50. Turton B, Durward C, Crombie F, Sokal-Gutierrez K, Soeurn S, Manton DJ. Evaluation of a community-based early childhood caries (ECC) intervention in Cambodia. Community Dentistry and Oral Epidemiology.
- 51. Harrison Wong. An oral health promotion program for an urban minority population of preschool children. Community Dentistry & Oral Epidemiology. 2003; 31(5):392–9. https://doi.org/10.1034/j.1600-0528.2003.00001.x PMID: 14667011
- 52. Harrison Benton, Everson-Stewart Weinstein. Effect of motivational interviewing on rates of early child-hood caries: a randomized trial. Pediatr Dent. 2007; 29(1):16–22. PMID: 18041508
- Leung C, Tsang S, Heung K. The Effectiveness of Healthy Start Home Visit Program: Cluster Randomized Controlled Trial. Research on Social Work Practice. 2015; 25(3):322–33.
- 54. Nair MK, Renjit M, Siju KE, Leena ML, George B, Kumar GS. Effectiveness of a community oral health awareness program. Indian Pediatr. 2009; 46 Suppl:s86–90. PMID: 19279380
- 55. Raj S, Goel S, Sharma VL, Goel NK. Short-term impact of oral hygiene training package to Anganwadi workers on improving oral hygiene of preschool children in North Indian City. BMC Oral Health. 2013; 13:67. https://doi.org/10.1186/1472-6831-13-67 PMID: 24279468
- Mohebbi SZ, Virtanen JI, Vahid-Golpayegani M, Vehkalahti MM. A Cluster Randomised Trial of Effectiveness of Educational Intervention in Primary Health Care on Early Childhood Caries. Caries Research. 2009; 43(2):110–8. https://doi.org/10.1159/000209343 PMID: 19321988
- 57. Yuan S, Kerr G, Salmon K, Speedy P, Freeman R. Evaluating a community-based dental registration program for preschool children living in areas of high social deprivation. Eur Arch Paediatr Dent. 2007; 8 (1):55–61. https://doi.org/10.1007/BF03262571 PMID: 17394892
- Yuan S. Evaluating an Oral Health Education Intervention in Chinese Undocumented Migrant Mothers
 of Infants in Northern Ireland. Dentistry Journal. 2019; 7(1):19. https://doi.org/10.3390/dj7010008
 PMID: 30669476
- Sgan-Cohen HD, Mansbach IK, Haver D, Gofin R. Community-oriented oral health promotion for infants in Jerusalem: evaluation of a program trial. Journal of public health dentistry. 2001; 61(2):107–13. https://doi.org/10.1111/j.1752-7325.2001.tb03374.x PMID: 11474913
- Villena RS, Pesaressi E, Frencken JE. Reducing carious lesions during the first 4 years of life: An interprofessional approach. Journal of the American Dental Association. 2019; 150(12):1004–14. https://doi.org/10.1016/j.adaj.2019.04.003 PMID: 31470971
- Vachirarojpisan T, Shinada K, Kawaguchi Y. The process and outcome of a programme for preventing early childhood caries in Thailand. Community Dent Health. 2005; 22(4):253–9. PMID: 16379164
- Vichayanrat T, Steckler A, Tanasugarn C, Lexomboon D. The evaluation of a multi-level oral health intervention to improve oral health practices among caregivers of preschool children. Southeast Asian Journal of Tropical Medicine & Public Health. 2012; 43(2):526–39. PMID: 23082602
- **63.** Bentley EM, Holloway PJ. An evaluation of the role of health visitors in encouraging dental attendance of infants. Community Dent Health. 1993; 10(3):243–9. PMID: 8269339
- Davies GM, Duxbury JT, Boothman NJ, Davies RM, Blinkhorn AS. A staged intervention dental health promotion programme to reduce early childhood caries. Community Dental Health. 2005; 22(2):118– 22. PMID: 15984138
- Kowash MB, Pinfield A, Smith J, Curzon ME. Effectiveness on oral health of a long-term health education programme for mothers with young children. British dental journal. 2000; 188(4):201–5. https://doi.org/10.1038/sj.bdj.4800431 PMID: 10740903
- 66. Whittle JG, Whitehead HF, Bishop CM. A randomised control trial of oral health education provided by a health visitor to parents of pre-school children. Community dental health. 2008; 25(1):28–32. PMID: 18435231
- 67. Batliner T, Fehringer KA, Tiwari T, Henderson WG, Wilson A, Brega AG, et al. Motivational interviewing with American Indian mothers to prevent early childhood caries: study design and methodology of a randomized control trial. Trials [Electronic Resource]. 2014; 15:125. https://doi.org/10.1186/1745-6215-125 PMID: 24735707
- 68. Biordi DL, Heitzer M, Mundy E, DiMarco M, Thacker S, Taylor E, et al. Improving access and provision of preventive oral health care for very young, poor, and low-income children through a new interdisciplinary partnership. Am J Public Health. 2015; 105 Suppl 2:e23–9.

- Braun PA, Quissell DO, Henderson WG, Bryant LL, Gregorich SE, George C, et al. A Cluster-Randomized, Community-Based, Tribally Delivered Oral Health Promotion Trial in Navajo Head Start Children. Journal of Dental Research. 2016; 95(11):1237–44. https://doi.org/10.1177/0022034516658612 PMID: 27439724
- 70. Hallas D, Fernandez JB, Lim LJ, Catapano P, Dickson SK, Blouin KR, et al. OHEP: an oral health education program for mothers of newborns. Journal of Pediatric Health Care. 2015; 29(2):181–90. https://doi.org/10.1016/j.pedhc.2014.11.004 PMID: 25547319
- Henshaw MM, Borrelli B, Gregorich SE, Heaton B, Tooley EM, Santo W, et al. Randomized Trial of Motivational Interviewing to Prevent Early Childhood Caries in Public Housing. JDR Clin Trans Res. 2018; 3(4):353–65. https://doi.org/10.1177/2380084418794377 PMID: 30238060
- 72. Hoeft KS, Barker JC, Shiboski S, Pantoja-Guzman E, Hiatt RA. Effectiveness evaluation of Contra Caries Oral Health Education Program for improving Spanish-speaking parents' preventive oral health knowledge and behaviors for their young children. Community Dent Oral Epidemiol. 2016; 44(6):564–76. https://doi.org/10.1111/cdoe.12250 PMID: 27517458
- 73. Kressin NR, Nunn ME, Singh H, Orner MB, Pbert L, Hayes C, et al. Pediatric clinicians can help reduce rates of early childhood caries: effects of a practice based intervention. Medical care. 2009; 47(11): 1121–8. https://doi.org/10.1097/MLR.0b013e3181b58867 PMID: 19786919
- 74. Mattheus DJ. Efficacy of oral health promotion in primary care practice during early childhood: creating positive changes in parent's oral health beliefs and behaviors. Oral Helath & Dental Management. 2014; 13(2):316–9. PMID: 24984640
- Maupomé G, Karanja N, Ritenbaugh C, Lutz T, Aickin M, Becker T. Dental caries in American Indian toddlers after a community-based beverage intervention. Ethn Dis. 2010 Autumn; 20(4):444–50. PMID: 21305835
- Wilson LB, Debaryshe B, Singh M, Taba S. Evaluating two oral health video interventions with early head start families. Int J Dent. 2013; 2013:437830. https://doi.org/10.1155/2013/437830 PMID: 24285957
- Unkel JH, Simon E, Kymer-Cheek E, Tucker J, Otero M, Berry E, et al. Perinatal Oral Health Education and Compliance with the First Dental Visit. Journal of Dentistry for Children. 2020; 87(3):153–8. PMID: 33349299
- Villalta J, Askaryar H, Verzemnieks I, Kinsler J, Kropenske V, Ramos-Gomez F. Developing an Effective Community Oral Health Workers-"Promotoras" Model for Early Head Start. Front Public Health. 2019; 7:175. https://doi.org/10.3389/fpubh.2019.00175 PMID: 31334211
- Menegaz AM, Silva AER, Cascaes AM. Educational interventions in health services and oral health: systematic review. Rev Saude Publica. 2018; 52:52. https://doi.org/10.11606/s1518-8787. 2018052000109 PMID: 29791531
- Jakobsen JC, Gluud C, Winkel P, Lange T, Wetterslev J. The thresholds for statistical and clinical significance—a five-step procedure for evaluation of intervention effects in randomised clinical trials. BMC Med Res Methodol. 2014 Mar 4; 14:34. https://doi.org/10.1186/1471-2288-14-34 PMID: 24588900
- **81.** Craig P, Dieppe P, Macintyre S, Michie S, Nazareth I, Petticrew M. Developing and evaluating complex interventions: the new Medical Research Council guidance. 2008; 337:a1655.
- 82. Cooper AM, O'Malley LA, Elison SN, Armstrong R, Burnside G, Adair P, et al. Primary school-based behavioural interventions for preventing caries. Cochrane Database Syst Rev. 2013 May 31;(5): CD009378. https://doi.org/10.1002/14651858.CD009378.pub2 PMID: 23728691
- Gray-Burrows KA, Owen J, Day PF. Learning from good practice: a review of current oral health promotion materials for parents of young children. British Dental Journal. 2017; 222(12):937–43. https://doi.org/10.1038/sj.bdj.2017.543 PMID: 28642506
- 84. Watt RG. From victim blaming to upstream action: tackling the social determinants of oral health inequalities. Community Dent Oral Epidemiol. 2007 Feb; 35(1):1–11. https://doi.org/10.1111/j.1600-0528.2007.00348.x PMID: 17244132
- Keith RE, Hopp FP, Subramanian U, Wiitala W, Lowery JC. Fidelity of implementation: development and testing of a measure. Implement Sci. 2010; 5:99. https://doi.org/10.1186/1748-5908-5-99 PMID: 21192817
- 86. Breitenstein SM, Gross D, Garvey CA, Hill C, Fogg L, Resnick B. Implementation fidelity in community-based interventions. Res Nurs Health. 2010; 33(2):164–73. https://doi.org/10.1002/nur.20373 PMID: 20198637